

Art. "B" - SHUTTER GLOBE VALVE



DESCRIPTION

Valve with shutter closing.

Standard seals in NBR, in FPM or in EPDM.

On request: shutter closing with PTFE.

Perfect airtight.

Connections with inner GAS ISO 228 thread female-female.

On request: NPT connections. Control air 1/8" GAS connections. ALLOWABLE TEMPERATURES

ALLO WADLE I EMILEI

Operating temperature:

Seal in NBR/NBR: from -20°C to +100°C Seal in FPM/FPM: from -15°C to +100°C Seal in EPDM/EPDM: from -40°C to +100°C Seal in PTFE/FPM: from -20°C to +100°C Seal in PTFE/EPDM: from -40°C to +100°C ACTUATOR PILOT PRESSURE: Max. 8 bar.

VERSIONS AND SIZES

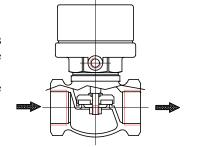
DA: 1/2" - 3/4" - 1" - 1"1/4 - 1"1/2 - 2" SANC: 1/2" - 3/4" - 1" - 1"1/4 - 1"1/2 - 2" SANO: 1/2" - 3/4" - 1" - 1"1/4 - 1"1/2 - 2"

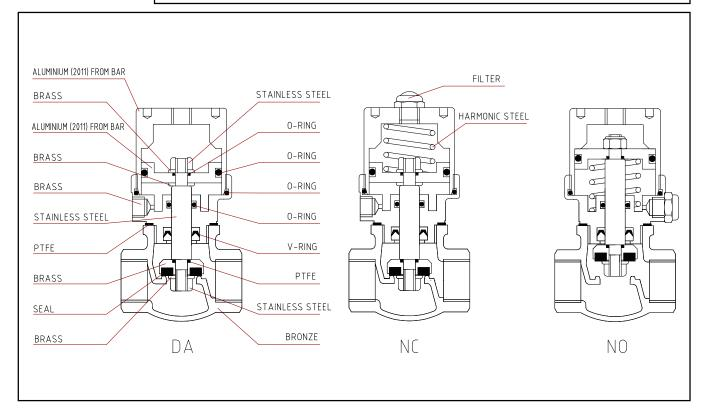
ANODIZING TREATMENT ON OUTSIDE DETAILS

MADE IN ALUMINIUM

It is <u>not subject</u> to the "Water Hammer" if the fluid pass through the valve in the direction of the arrow printed on the body (under the shutter).

With these conditions the tightness is guaranteed up to the pressures shown in the Differential Pressure Chart.







Art. "B"

DIFFERENTIAL PRESSURE CHART

NC : NBR-FPM-EPDM

	DeltaP
G	bar
1/2"	8
3/4"	7
1"	7
1''1/4	5.5
1"1/2	8

DeltaP G bar /2" 8 /4" 5

NC : PTFE

1/2"	8
3/4"	5
1''	6
1''1/4	4.5
1"1/2	6
2"	3.5

DA/NO: NBR-FPM-EPDM

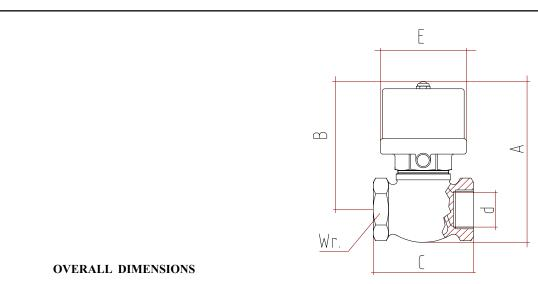
	PILOT	DeltaP		
G	PRESS.	bar		
1/2"	4	15		
1/2"	5	19		
3/4"	4	10		
3/4"	5	13		
1''	4	18		
1''	5	23		
1"1/4	4	11		
1"1/4	5	14		
1"1/2	4	11		
1"1/2	5	13		
2"	4	7		
2"	5	9		

DA/NO: PTFE

	PILOT	DeltaP		
G	PRESS.	bar		
1/2"	4	15		
1/2"	5	19 8 11 15 20		
3/4"	4			
3/4"	5			
1"	4			
1"	5			
1''1/4	4	9		
1''1/4	5	12		
1"1/2	4	10 12		
1"1/2	5			
2"	4	6		
2"	5	8		

MINIMUM PRESSURE REQUIRED TO OPEN NC VERSION

G	1/2"	3/4"	1"	1"1/4	1''1/2	2"
Bar	4.5	4.5	3.5	3.5	4	4



	DN	G	А	В	С	d	Е	Wrench	Κv	Weight
	mm.		mm.	mm.	mm.	mm.	mm.	mm.	m3/h	gr.
	15	1/2"	106	86	60	17	50	27	3.4	590
	20	3/4"	110	85	74	24	50	35	7.9	700
	25	1"	128	98	85	30	76	46	11	1400
	32	1''1/4	138	106	95	39	76	52	18	1650
	40	1"1/2	166	130	110	45	89	60	28	2600
Ī	50	2"	184	139	120	55	89	72	44	3400